Students Satisfactory Survey's Report

2021-22

Lakhimpur Girls' College conducted its students satisfactory survey for the session 2021-22 through online google form where the questionnaire link were send to approximately 500 students. Although the link was send to 500+ students, only 338 students responded to the survey. The following is a representation of the responses presented in a pictorial pie diagram for better understanding.

Key Indicator - 2.7.1 of NAAC Under Criterion II of Teaching – Learning and Evaluation

Guidelines for Students:

Lakhimpur Girls' College is conducting a Student Satisfaction Survey regarding Teaching – Learning and Evaluation, which will help to upgrade the quality of the institution. A student will have to respond to all the questions given in the following format with her/his sincere effort and thought. Her/his identity will not be revealed.

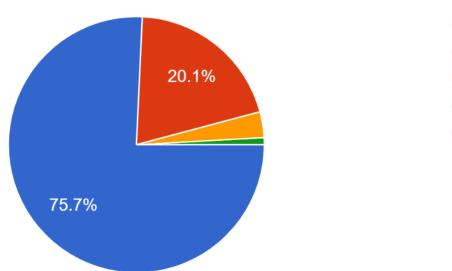
Instructions to fill the questionnaire

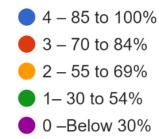
- All questions should be compulsorily attempted.
- Each question has five responses, choose the most appropriate one.
- The response to the qualitative question no. 21 is student's opportunity to give suggestions or improvements; she/he can also mention weaknesses of the institute here. (Kindly restrict your response to teaching learning process only)

Following are questions for online student satisfaction survey regarding teaching learning process.

1. How much of the syllabus was covered in the class?

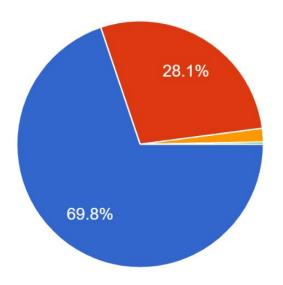
Scale	Responses (in number of students)
4 – 85 to 100%	256
3 – 70 to 84%	68
2 – 55 to 69%	11
1– 30 to 54%	3
0 – Below 30%	0
Grand Total	338





2. How well did the teachers prepare for the classes?

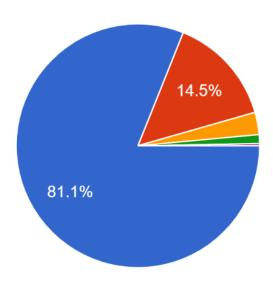
Scale	Responses (in number of students)
4 –Thoroughly	236
3 – Satisfactorily	95
2 – Poorly	6
1 – Indifferently	1
0 – Won't teach at all	0
Grand Total	338



4 –Thoroughly
3 – Satisfactorily
2 – Poorly
1 – Indifferently
0 – Won't teach at all

3. How well were the teachers able to communicate?

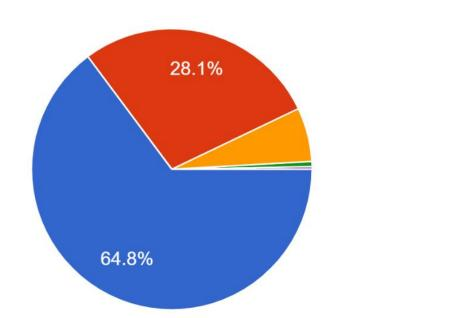
Scale	Responses (in number of students)
4 – Always effective	274
3 – Sometimes effective	49
2 – Just satisfactorily	10
1– Generally ineffective	4
0- Very poor communication	1
Grand Total	338



4 – Always effective
3 – Sometimes effective
2 – Just satisfactorily
1 – Generally ineffective
0 – Very poor communication

4. The teacher's approach to teaching can best be described as

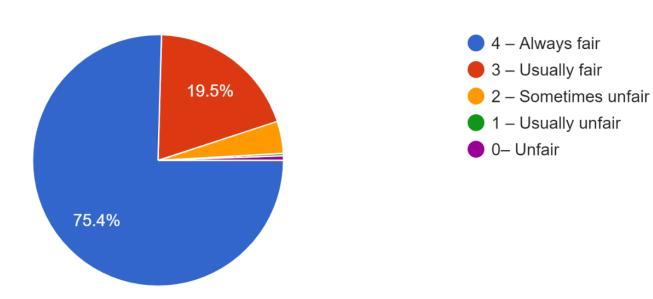
Scale	Responses (in number of students)
4– Excellent	219
3 – Very good	95
2 – Good	21
1 – Fair	2
0– Poor	1
Grand Total	338





5. Fairness of the internal evaluation process by the teachers.

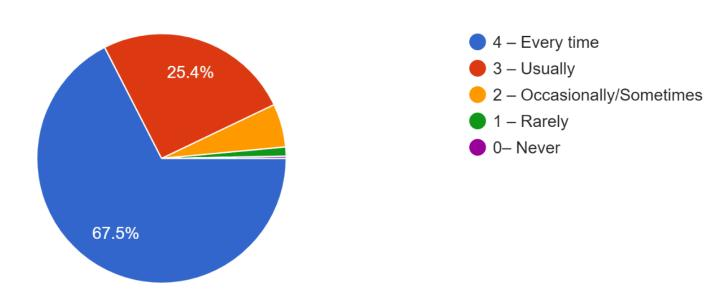
Scale	Responses (in number of students)
4 – Always fair	255
3 – Usually fair	66
2 – Sometimes unfair	14
1 – Usually unfair	1
0- Unfair	2
Grand Total	338





6. Was your performance in assignments discussed with you?

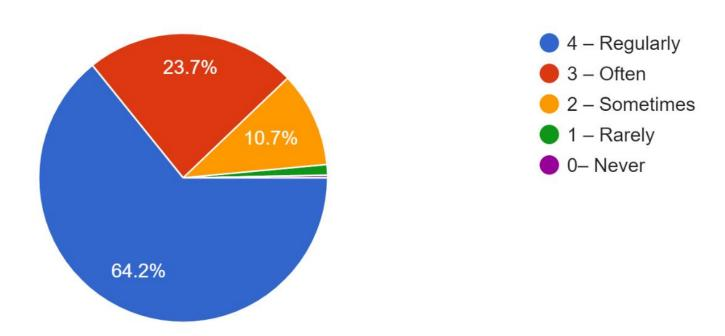
Scale	Responses (in number of students)
4 – Every time	228
3 – Usually	86
2 – Occasionally/Sometimes	19
1 – Rarely	4
0– Never	1
Grand Total	338





7. The institute takes active interest in promoting internship, student exchange, field visit opportunities for students.

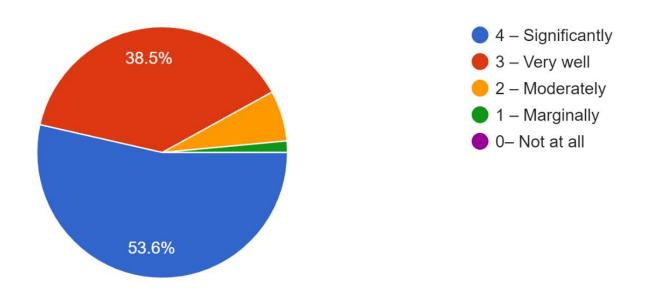
Scale	Responses (in number of students)
4 – Regularly	217
3 – Often	80
2 – Sometimes	36
1 – Rarely	4
0– Never	1
Grand Total	338





8. The teaching and mentoring process in your institution facilitates you in cognitive, social and emotional growth.

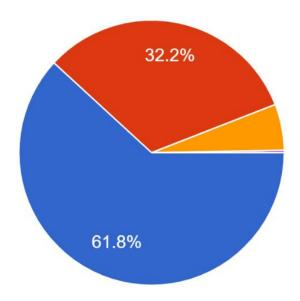
Scale	Responses (in number of students)
4 – Significantly	181
3 – Very well	130
2 – Moderately	22
1 – Marginally	5
0 – Not at all	0
Grand Total	338





9. The institution provides multiple opportunities to learn and grow.

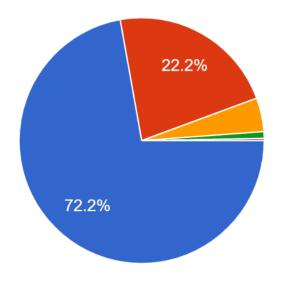
Scale	Responses (in number of students)
4 – Strongly agree	209
3 – Agree	109
2 – Neutral	19
0- Strongly disagree	1
Grand Total	338



4 – Strongly agree
3 – Agree
2 – Neutral
1 – Disagree
0 – Strongly disagree

10. Teachers inform you about your expected competencies, course outcomes and programme outcomes.

Scale	Responses (in number of students)
4 – Every time	244
3 – Usually	75
2- Occasionally/Sometimes	15
1 – Rarely	3
0– Never	1
Grand Total	338

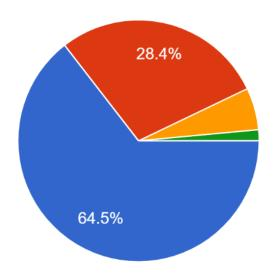






11. Your mentor does a necessary follow-up with an assigned task to you.

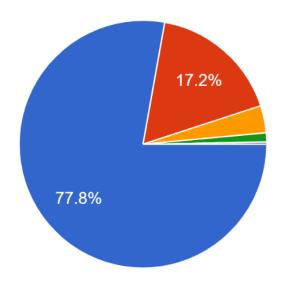
Scale	Responses (in number of students)
4 – Every time	218
3 – Usually	96
2 – Occasionally/Sometimes	19
1 – Rarely	5
0 – I don't have a mentor	0
Grand Total	338



4 – Every time
3 – Usually
2 – Occasionally/Sometimes
1 – Rarely
0 – I don't have a mentor

12. The teachers illustrate the concepts through examples and applications.

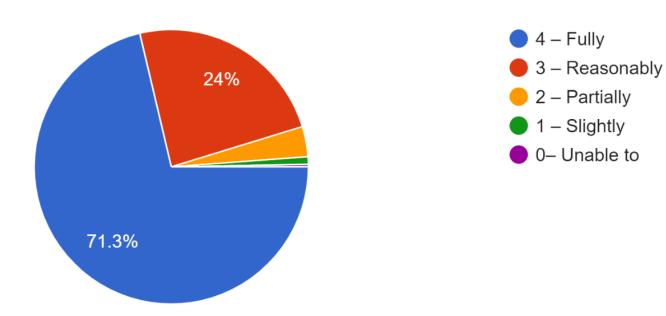
Scale	Responses (in number of students)
4 – Above 90%	184
3 – 70 – 89%	109
2 – 50 – 69%	31
1 – 30 – 49%	12
0 - Below 29%	2
Grand Total	338



4 – Every time
3 – Usually
2 – Occasionally/Sometimes
1– Rarely
0 – Never

13. The teachers identify your strengths and encourage you with providing right level of challenges.

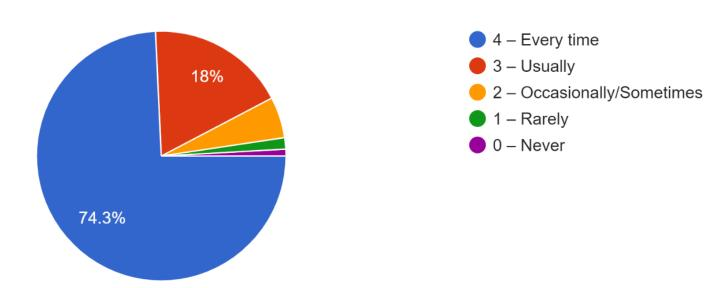
Scale	Responses (in number of students)
4 – Strongly agree	222
3 – Agree	100
2 – Neutral	14
1 – Disagree	2
0 – Unable to	0
Grand Total	338



Lakhimpur Girts' College North Lakhimpur, Assam

14. Teachers are able to identify your weaknesses and help you to overcome them.

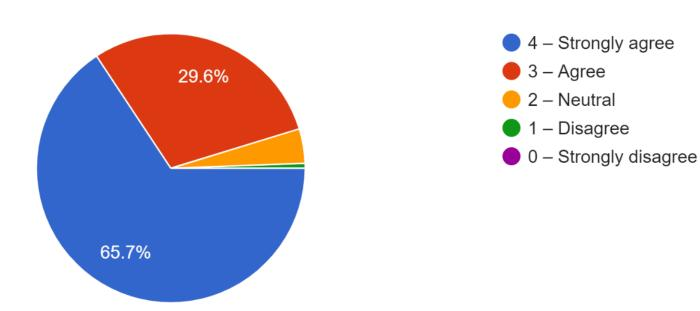
Scale	Responses (in number of students)
4 – Every time	251
3 – Usually	61
2 – Occasionally/Sometimes	18
1 – Rarely	5
0 – Never	3
Grand Total	338





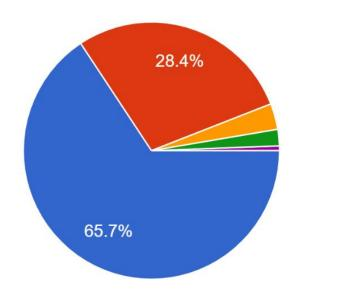
15. The institution makes effort to engage students in the monitoring, review and continuous quality improvement of the teaching learning process.

Scale	Responses (in number of students)
4 – Strongly agree	222
3 – Agree	100
2 – Neutral	14
1 – Disagree	2
0 – Strongly disagree	0
Grand Total	338



16. The institute/ teachers use student centric methods, such as experiential learning, participative learning and problem solving methodologies for enhancing learning experiences

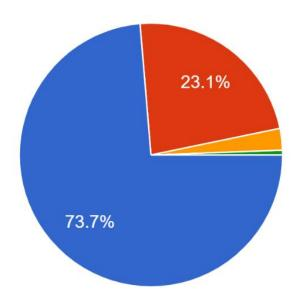
Scale	Responses (in number of students)
4 – To a great extent	222
3 – Moderate	96
2 – Some what	11
1 – Very little	7
0 – Not at all	2
Grand Total	338



4 – To a great extent
3 – Moderate
2 – Some what
1 – Very little
0 – Not at all

17. Teachers encourage you to participate in extracurricular activities.

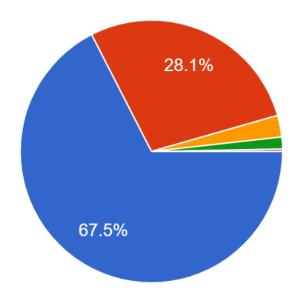
Scale	Responses (in number of students)
4 – Strongly agree	249
3 – Agree	78
2 – Neutral	9
1 – Disagree	2
0 – Strongly disagree	0
Grand Total	338



4 – Strongly agree
3 – Agree
2 – Neutral
1 – Disagree
0 – Strongly disagree

18. Efforts are made by the institute/ teachers to inculcate soft skills, life skills and employability skills to make you ready for the world of work.

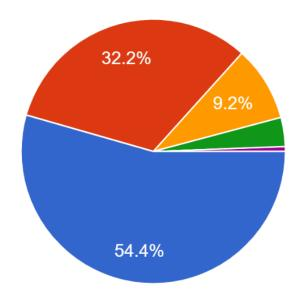
Scale	Responses (in number of students)
4 – Above 90%	184
3 – 70 – 89%	109
2 – 50 – 69%	31
1 – 30 – 49%	12
0 - Below 29%	2
Grand Total	338



4 – To a great extent
3 – Moderate
2 – Some what
1 – Very little
0 – Not at all

19. What percentage of teachers use ICT tools such as LCD projector, Multimedia, etc. while teaching.

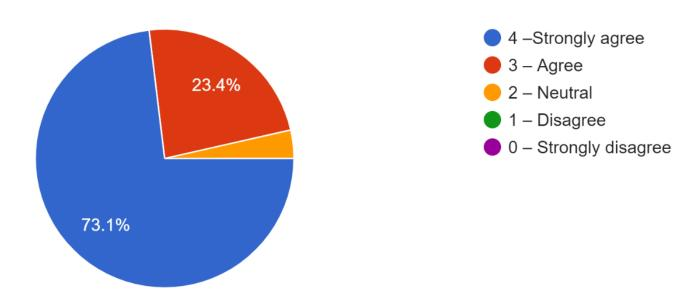
Scale	Responses (in number of students)
4 – Above 90%	184
3 – 70 – 89%	109
2 – 50 – 69%	31
1 – 30 – 49%	12
0 – Below 29%	2
Grand Total	338



4 - Above 90%
3 - 70 - 89%
2 - 50 - 69%
1 - 30 - 49%
0 - Below 29%

20. The overall quality of teaching-learning process in your institute is very good.

Scale	Responses (in number of students)
4 –Strongly agree	247
3 – Agree	79
2 – Neutral	12
1 - Disagree	0
0 – Strongly disagree	0
Grand Total	338





21. Give three suggestions to improve the overall teaching – learning experience in your institution.

- 1. Need a well-equipped Auditorium
- 2. Expansion of Digital Classroom
- 3. Number of CBCS books in the library should be increased.

