## **Students Satisfactory Survey's Report**

### 2022-23

Lakhimpur Girls' College conducted its students satisfactory survey for the session 2021 22 through online google form where the questionnaire link were send to approximately 500 students. Although the link was send to 500+ students, only 338 students responded to the survey. The following is a representation of the responses presented in a pictorial pie diagram for better understanding.

#### Key Indicator - 2.7.1 of NAAC Under Criterion II of Teaching – Learning and Evaluation

#### **Guidelines for Students:**

Lakhimpur Girls' College is conducting a Student Satisfaction Survey regarding Teaching – Learning and Evaluation, which will help to upgrade the quality of the institution. A student will have to respond to all the questions given in the following format with her/his sincere effort and thought. Her/his identity will not be revealed.

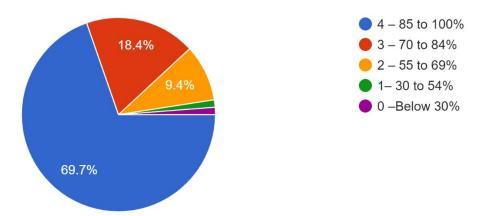
#### Instructions to fill the questionnaire:

- All questions should be compulsorily attempted.
- Each question has five responses, choose the most appropriate one.

• The response to the qualitative question no. 21 is student's opportunity to give suggestions or improvements; she/he can also mention weaknesses of the institute here. (Kindly restrict your response to teaching learning process only)

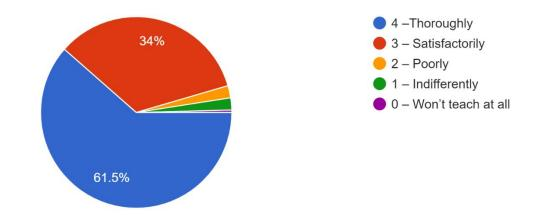
# Following are questions for online student satisfaction survey regarding teaching learning process.

1. How much of the syllabus was covered in the class? 244 responses

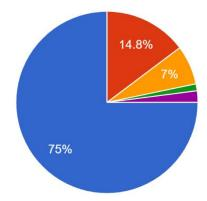


## 2. How well did the teachers prepare for the classes?

244 responses

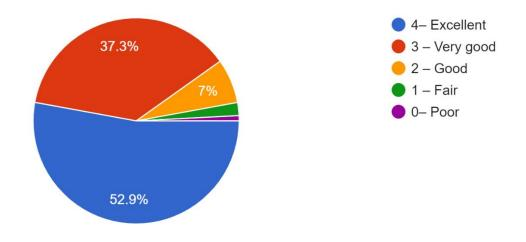


3. How well were the teachers able to communicate? 244 responses

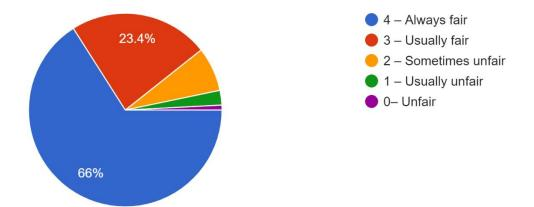




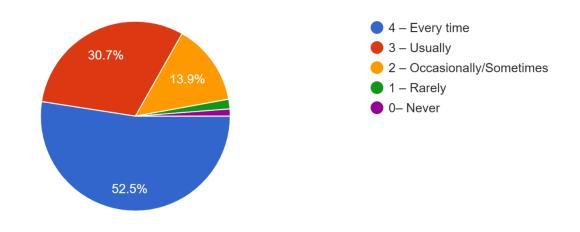
4. The teacher's approach to teaching can best be described as 244 responses



5. Fairness of the internal evaluation process by the teachers. 244 responses

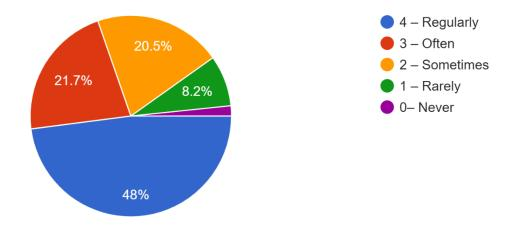


6. Was your performance in assignments discussed with you? 244 responses



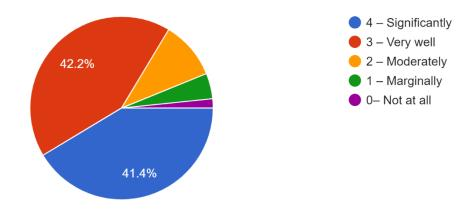
7. The institute takes active interest in promoting internship, student exchange, field visit opportunities for students.

244 responses



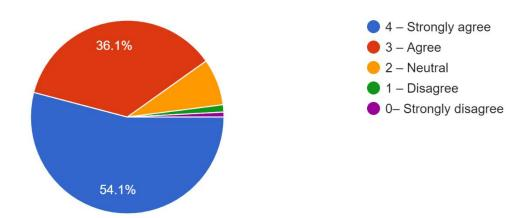
8. The teaching and mentoring process in your institution facilitates you in cognitive, social and emotional growth.

244 responses



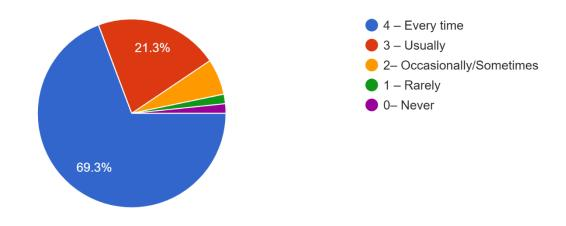
9. The institution provides multiple opportunities to learn and grow.

244 responses

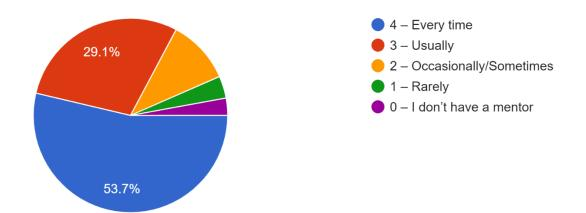


10. Teachers inform you about your expected competencies, course outcomes and programme outcomes.

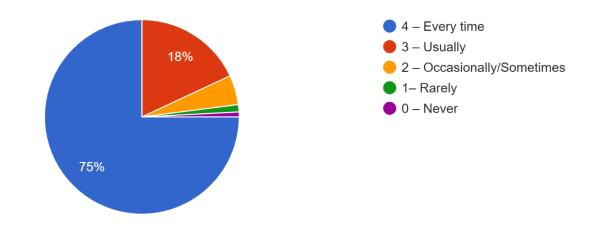
244 responses



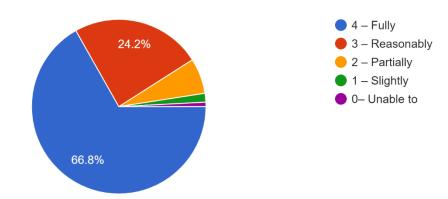
11. Your mentor does a necessary follow-up with an assigned task to you. 244 responses



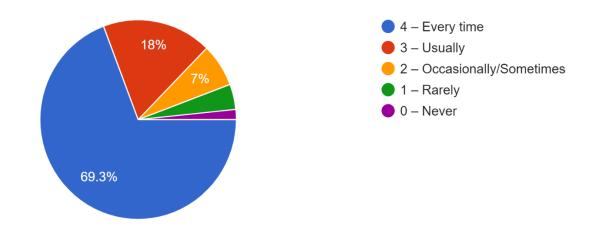
12. The teachers illustrate the concepts through examples and applications. <sup>244</sup> responses



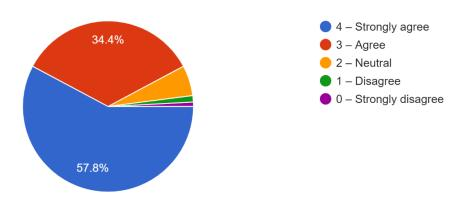
13. The teachers identify your strengths and encourage you with providing right level of challenges. 244 responses



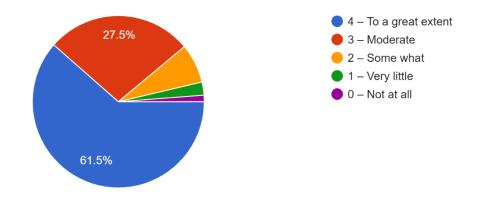
14. Teachers are able to identify your weaknesses and help you to overcome them. 244 responses



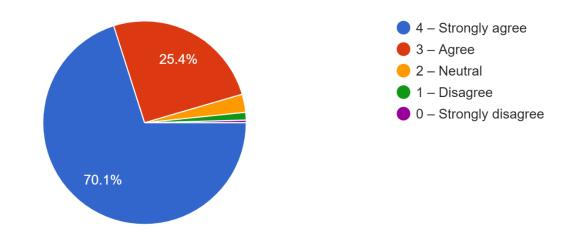
15. The institution makes effort to engage students in the monitoring, review and continuous quality improvement of the teaching learning process. 244 responses



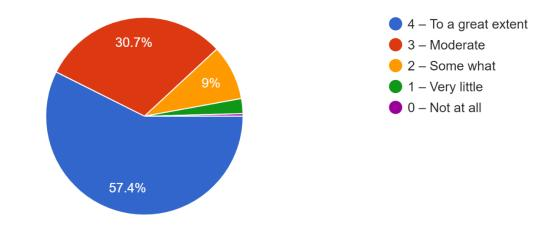
16. The institute/ teachers use student centric methods, such as experiential learning, participative learning and problem solving methodologies for enhancing learning experiences. <sup>244</sup> responses



17. Teachers encourage you to participate in extracurricular activities. 244 responses

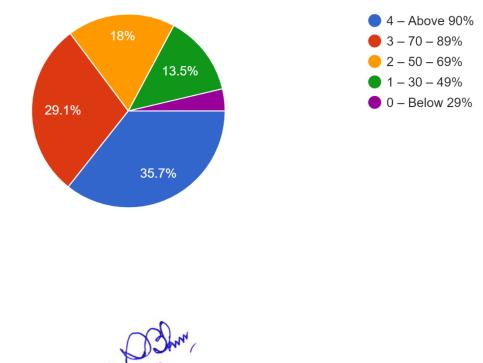


18. Efforts are made by the institute/ teachers to inculcate soft skills, life skills and employability skills to make you ready for the world of work. 244 responses



19. What percentage of teachers use ICT tools such as LCD projector, Multimedia, etc. while teaching.

244 responses



20. The overall quality of teaching-learning process in your institute is very good. 244 responses

